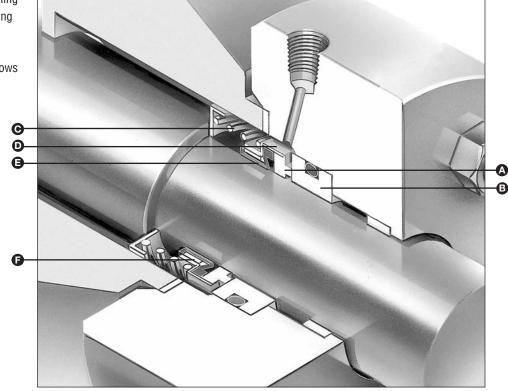
- A Face/Primary Ring
- **B** Seat/Mating Ring
- C Spring
- **D** Retainer
- E Elastomer Bellows
- F Drive Band



#### **Product Description**

The Type 21, a general purpose seal, has become an industry standard with OEM designers. Made of stainless steel, it provides a service range well beyond that which is possible with comparably priced seals of other metallurgical construction.

- The positive static seal between the bellows and the shaft, along with the free movement of the bellows, means that there is no sliding action that could lead to shaft damage by fretting. This ensures that the seal will automatically compensate for normal shaft run-out and axial movements.
- This versatile seal can be used on a wide range of equipment including centrifugal, rotary and turbine pumps, compressors, mixers, blenders, chillers, agitators, and other rotary shaft equipment.
- Ideal for pulp and paper, pool & spa, water, food processing, wastewater treatment, and other general applications.

#### **Performance Capabilities**

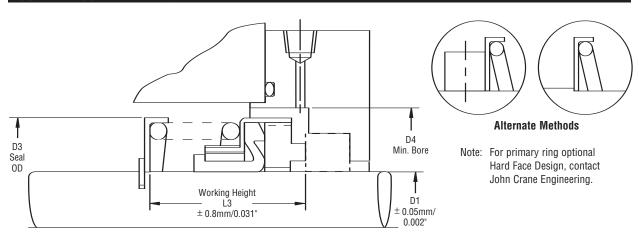
- Temperature:
- -40°C to 205°C/-40°F to 400°F (depending on materials used)
- Pressure:
  - Up to 11 bar g/150 psig
- Speed:

Up to 13 m/s/2500 fpm (depending on configuration and shaft size)

#### Design Features

- Self-aligning unit automatically adjusts for shaft end play and run-out.
- Eliminates potential shaft fretting damage between the seal and shaft.
- Positive mechanical drive protects the elastomer bellows from overstressing.
- Single coil spring improves tolerance to clogging.
- Simple to fit and completely field repairable.
- Can be used with practically any type of mating ring.

# Type 21 Typical Arrangement/Dimensional Data

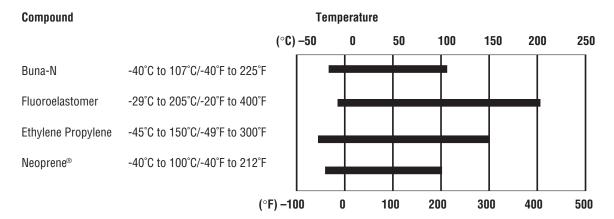


# Type 21 Dimensional Data (inches)

Seal Size (Inches)	D1	D3	D4	Working Height L3
0.250	0.250	0.718	0.843	0.625
0.375	0.375	0.812	0.937	0.812
0.500	0.500	0.937	1.187	0.812
0.625	0.625	1.062	1.187	0.875
0.750	0.750	1.187	1.312	0.875
0.875	0.875	1.312	1.437	0.937
1.000	1.000	1.687	1.937	1.000
1.125	1.125	1.812	2.062	1.062
1.250	1.250	1.937	2.187	1.062
1.375	1.375	2.062	2.312	1.125
1.500	1.500	2.187	2.437	1.125
1.625	1.625	2.500	2.750	1.375
1.750	1.750	2.625	2.875	1.375
1.875	1.875	2.750	3.000	1.500
2.000	2.000	2.875	3.187	1.500
2.125	2.125	3.000	3.312	1.687
2.250	2.250	3.125	3.437	1.687
2.375	2.375	3.250	3.562	1.812
2.500	2.500	3.343	3.687	1.812
2.625	2.625	3.500	4.000	1.937
2.750	2.750	3.750	4.125	1.937
2.875	2.875	3.875	4.375	2.062
3.000	3.000	4.000	4.500	2.062
3.125	3.125	4.125	4.750	2.187
3.250	3.250	4.250	4.875	2.187
3.375	3.375	4.500	5.250	2.187
3.500	3.500	4.625	5.375	2.187
3.625	3.625	4.750	5.500	2.312
3.750	3.750	4.875	5.625	2.312
3.875	3.875	5.000	5.750	2.437
4.000	4.000	5.125	5.875	2.437



### Elastomer Temperature Limits



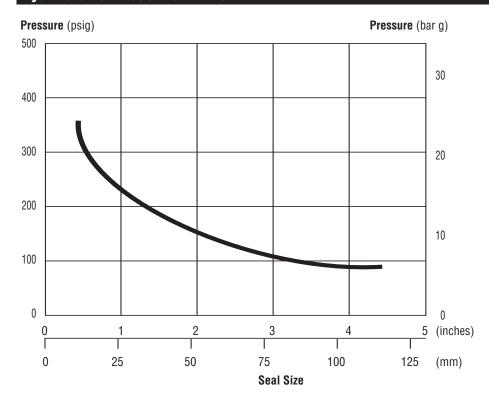
### **Materials of Construction**

SEAL COMPONENTS	MATERIALS		
Description	Standard	Options	
Face/Primary Ring	Carbon	Siliconized Graphite Tungsten Carbide (Nickel Binder) Solid Silicon Carbide	
Elastomer Bellows	Buna-N Fluoroelastomer Ethylene Propylene Neoprene		
Drive Band Retainer Spring Holder	18-8 Stainless Steel	316 Stainless Steel Monel®	
Springs	18-8 Stainless Steel	316 Stainless Steel Monel	

Monel is a registered trademark of Inco Alloys International, Inc. Neoprene is a registered trademark of DuPont.



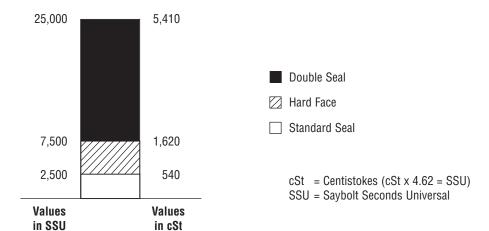
### **Hydrostatic Pressure Limits**



### Criteria for Installation

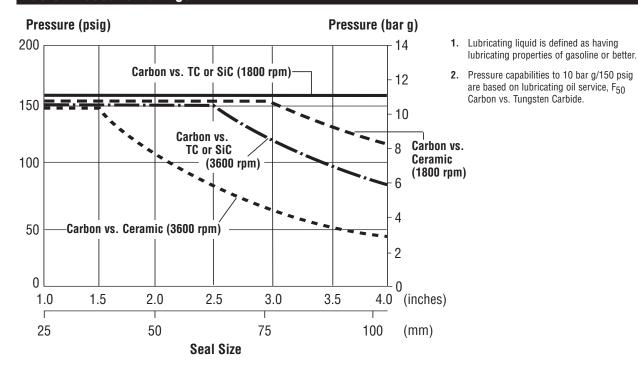
Shaft/Sleeve	Limits
Surface Finish (Shaft or Sleeve)	Up to 3.125" diameter 125 Ra Over 3.125" diameter 63 Ra
Ovality/Out of Roundness (Shaft)	0.051 mm/0.002"
End Play/ Axial Float Allowance	± 0.13 mm/0.005"

### **Recommendations for Viscous Fluids**





#### **Basic Pressure Ratings**



The Basic Pressure Rating is for a standard Type 21 seal, as shown in the typical arrangement, when installed according to the criteria given in this data sheet and generally accepted industrial practices.

The Basic Pressure Rating assumes stable operation at 3600 rpm in a clean, cool, lubricating, nonvolatile liquid with an adequate flush rate. When used with the Multiplier Factors, the Basic Pressure Rating can be adjusted to provide a conservative estimate of the dynamic pressure rating. For process services outside this range or a more precise assessment of the dynamic pressure rating, contact John Crane for more information.

#### **Multiplier Factors**

	Selection Considerations	Multiplier
Seal Fluid Lubricity	Gasoline, Kerosene or better Aqueous solutions, etc.	x 1.00 x 0.67
Sealed Fluid Temperature	Below 79°C/175°F Above 79°C to 121°C/175°F to 250°F Above 121°C to 177°C/250°F to 350°F Above 177°C/350°F	x 1.00 x 0.90 x 0.80 x 0.65

**Example for Determining Pressure Rating Limits:** 

Seal: 64 mm/2.5 inches diameter Type 21

**Product:** Gasoline

Face Material: Carbon vs. Ceramic

**Temperature:** 65°C/150°F

**Speed:** 3600 rpm

Using the Basic Pressure Rating chart, the maximum pressure would be 24 bar g/350 psig.

From the Multiplier Factors chart, apply the multipliers for the specific service requirements to determine the maximum operating pressure for the application.

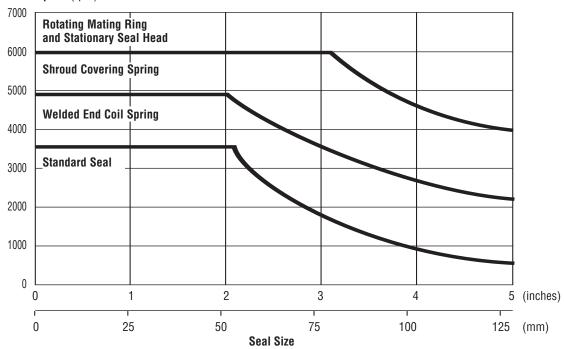
82 psig x 1 x 1 = 82 psig/6 bar g

The maximum operating pressure for this 2.5 inch diameter Type 21 Seal is 82 psig.



### **Speed Limits**

#### Shaft Speed (rpm)





Europe Slough, UK Tel: 44-1753-224000

Tel: 44-1753-224000 Tel: 55-11-3371-2500 Fax: 44-1753-224224 Fax: 55-11-3371-2599

**Latin America** 

São Paulo, Brazil

**Middle East, Africa, Asia** Dubai, United Arab Emirates

Tel: 971-4-3438940 Fax: 971-4-3438970 **North America** Morton Grove, Illinois USA

**1-800-SEALING**Tel: 1-847-967-2400
Fax: 1-847-967-3915

smiths

For your nearest John Crane facility, please contact one of the locations above.

If the products featured will be used in a potentially dangerous and/or hazardous process, your John Crane representative should be consulted prior to their selection and use. In the interest of continuous development, John Crane Companies reserve the right to alter designs and specifications without prior notice. It is dangerous to smoke while handling products made from PTFE. Old and new PTFE products must not be incinerated.